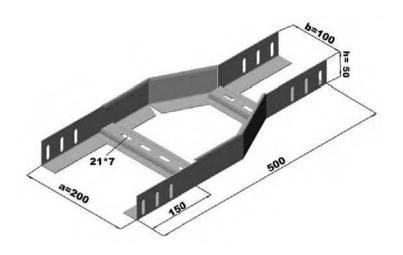
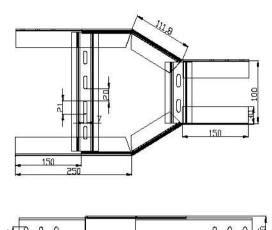


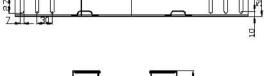
Redüksiyonlar Reducing Angels

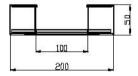
Sipariş Kodu Order Code	a Genişlik Wildth (mm)	h Yükseklik Height (mm)	e Kalmiik Thickness (mm)	Ağırlık Weight (kg/ad)
KRC150MRD5015	150	50	1.5	0.702
KRC200MRD5015	200	50	1.5	0.873
KRC250MRD5015	250	50	1.5	1.044
KRC300MRD5020	300	50	2	1.619
KRC400MRD5020	400	50	2	2.032
KRC500MRD5020	500	50	2	2.487
KRC600MRD5020	600	50	2	2.942

KRC200MRD5015



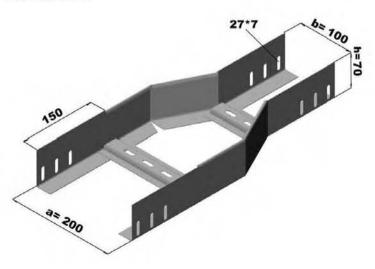


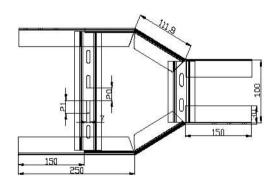


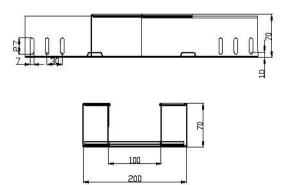


Sipariş Kodu Order Code	a Genişlik Width (mm)	h Yükseklik Height (mm)	e Kalımlık Thickness (mm)	Ağırlık Welght (kg/ad)
KRC150MRD7015	150	70	1.5	0.822
KRC200MRD7015	200	70	1.5	1.017
KRC250MRD7015	250	70	1.5	1.211
KRC300MRD7020	300	70	2	1.874
KRC400MRD7020	400	70	2	2.349
KRC500MRD7020	500	70	2	2.867
KRC600MRD7020	600	70	2	3.385

KRC200MRD7015





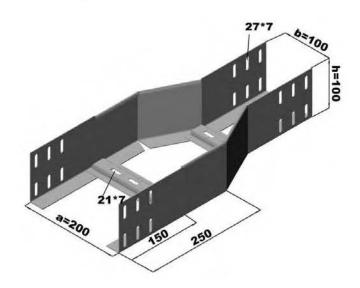


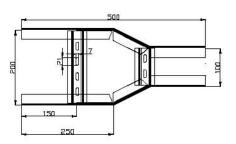


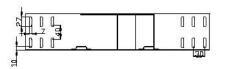
Redüksiyonlar Reducing Angels

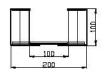
Sipariş Kodu Order Code	a Genişlik Width (mm)	h Yüksekilk Height (mm)	e Kalımlık Thickness (mm)	Ağırlık Welght (kg/ad)
KRC150MRD10015	150	100	1.5	1.003
KRC200MRD10015	200	100	1.5	1.232
KRC250MRD10015	250	100	1.5	1.462
KRC300MRD10020	300	100	2	2.255
KRC400MRD10020	400	100	2	2.824
KRC500MRD10020	500	100	2	3.437
KRC600MRD10020	600	100	2	4.049

KRC200MRD10015









Redüksiyon Montaj Reducing Angel Mounting

