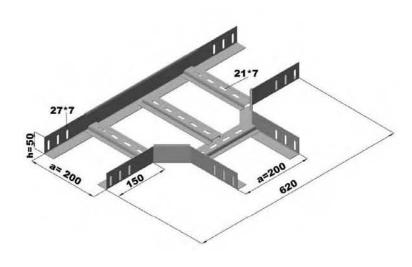


T Dönüşler Horizontal "T" Bends

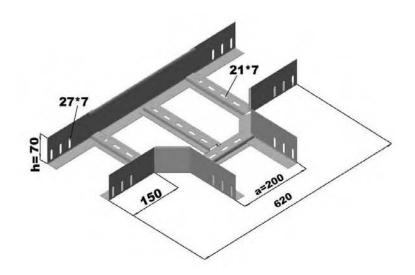
Sipariş Kodu Order Code	a Genişlik Width (mm)	h Yüksekiik Height (mm)	e Kalimlik Thickness (mm)	Ağırlık Welght (kg/ad)
KRC100MTD5015	100	50	1.5	1.769
KRC150MTD5015	150	50	1.5	1.983
KRC200MTD5015	200	50	1.5	2.198
KRC250MTD5015	250	50	1.5	2.413
KRC300MTD5020	300	50	2	3.504
KRC400MTD5020	400	50	2	4.077
KRC500MTD5020	500	50	Z	4.650
KRC600MTD5020	600	50	2	5.223

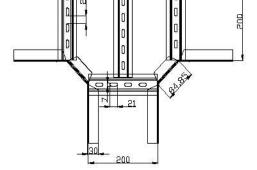
KRC200MTD5015



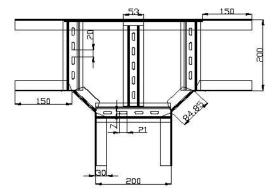
Sipariş Kodu Order Code	a Genişlik Width (mm)	h Yükseklik Helgitt (mm)	e Kalunlik Thickness (mm)	Ağırlık Weight (kg/ad)
KRC100MTD7015	100	70	1.5	2.072
KRC150MTD7015	150	70	1.5	2.299
KRC200MTD7015	200	70	1.5	2.526
KRC250MTD7015	250	70	1.5	2.752
KRC300MTD7020	300	70	2	3.972
KRC400MTD7020	400	70	2	4.577
KRC500MTD7020	500	70	2	5.180
KRC600MTD7020	600	70	2	5.785

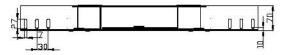
KRC200MTD7015











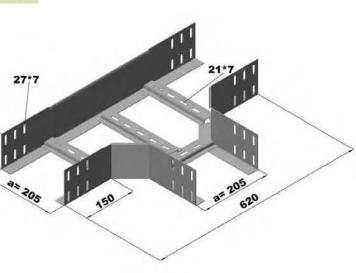


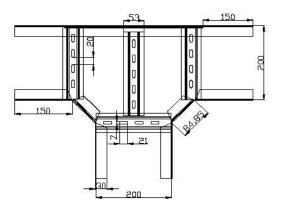
T **Dönüşler** Horizontal "T" Bends

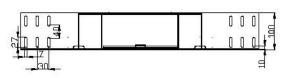
Sipariş Kodu Order Code	a Genişlik Wikith (mm)	h Yükseklik Height (mm)	e Kalimitik Thickness (mm)	Ağırlık Weight (kg/ad)
KRC100MTD10015	100	100	1.5	2.528
KRC150MTD10015	150	100	1.5	2.772
KRCZ00MTD10015	200	100	1.5	3.017
KRC250MTD10015	250	100	1.5	3.261
KRC300MTD10020	300	100	2	4.674
KRC400MTD10020	400	100	2	5.325
KRC500MTD10020	500	100	2	5.977
KRC600MTD10020	600	100	2	6.629

KRC200MTD10015

=100







T Dönüş Montaj Horizontal "T" Bend Mounting

